
#### Renewable Energy 57 (2013) 372-383

Contents lists available at SciVerse ScienceDirect

**Renewable Energy** 

journal homepage: www.elsevier.com/locate/renene



# The Global Grid

## Spyros Chatzivasileiadis<sup>a,\*,1</sup>, Damien Ernst<sup>b,2</sup>, Göran Andersson<sup>a,1</sup>

<sup>a</sup> Power Systems Laboratory, ETH Zurich, 8092 Zurich, Switzerland <sup>b</sup> Institut Montefiore, University of Liège, 4000 Liège, Belgium

## A R T I C L E I N F O

Article history: Received 21 June 2012 Accepted 10 January 2013 Available online

Keywords: Global electricity grid Electricity transmission network Global electrical network Renewable energy Wind power Solar power

## ABSTRACT

This paper puts forward the vision that a natural future stage of the electricity network could be a grid spanning the whole planet and connecting most of the large power plants in the world: this is the "Global Grid". The main driving force behind the Global Grid will be the harvesting of remote renewable sources, and its key infrastructure element will be the high capacity long transmission lines. Wind farms and solar power plants will supply load centers with green power over long distances.

This paper focuses on the introduction of the concept, showing that a globally interconnected network can be technologically feasible and economically competitive. We further highlight the multiple opportunities emerging from a global electricity network such as smoothing the renewable energy supply and electricity demand, reducing the need for bulk storage, and reducing the volatility of the energy prices. We also discuss possible investment mechanisms and operating schemes. Among others, we envision in such a system a global power market and the establishment of two new coordinating bodies, the "Global Regulator" and the "Global System Operator".

© 2013 Elsevier Ltd. All rights reserved.

## 1. Introduction

Increased environmental awareness has led to concrete actions in the energy sector in recent years. Examples are the European Commission's target of 20% participation of renewable energy sources (RES) in the EU energy mix by 2020 [1] and California's decision to increase renewable energy in the state's electricity mix to 33% of retail sales, again by 2020 [2]. At the same time, several studies have been carried out investigating the possibilities of a higher share of renewables in the energy supply system of the future. For instance, the German Energy Agency (DENA) assumes 39% RES participation by 2020 [3], while a detailed study from the National Renewable Energy Laboratory suggests that meeting the US electricity demand in 2050 with 80% RES supply is a feasible option [4]. In Refs. [5,6], a 100% renewable energy supply system in Europe with interconnections in North Africa and West Asia is discussed. A similar study on a global scale was carried out by WWF and Ecofys in Ref. [7]. The study concluded that a 100% renewable

\* Corresponding author. EEH-Power Systems Laboratory, Physikstrasse 3, ETH Zurich, 8092 Zurich, Switzerland. Tel.: +41 446328990; fax: +41 446321252.

*E-mail addresses*: spyros@eeh.ee.ethz.ch (S. Chatzivasileiadis), dernst@ulg.ac.be (D. Ernst), andersson@eeh.ee.ethz.ch (G. Andersson). *URL*: http://www.eeh.ee.ethz.ch

<sup>1</sup> www.eeh.ee.ethz.ch.

energy supply by 2050, although an ambitious goal, is both costeffective and technically feasible. More recently Ref. [8], investigated "the feasibility of providing worldwide energy for all purposes (electric power, transportation, heating/cooling, etc.) from wind, water, and sunlight". The authors made a detailed analysis and proposed a plan for implementation. They found that the barriers to the deployment of this plan are not technological or economic, but rather social and political.

All these studies suggest that for an efficient integration of more renewable sources in the current system, a reinforcement of the transmission system is necessary in order to reliably satisfy the energy demand. In Ref. [3], the need for constructing 1700–3600 km additional transmission lines in Germany and the neighboring regions is emphasized, in order to avoid non-transmissible power from a 39% RES penetration in the German electricity system. Towards the same end, the "Tres Amigas" project has been initiated in the US in order to interconnect the three US transmission systems and facilitate increased RES integration (www.tresamigasllc.com). Benefits from interconnection are also pointed out in Ref. [9]. The authors studied the interconnection of 19 dispersed wind generation sites and found that, on average, 33% of the yearly averaged wind power can be used with the same reliability as a conventional power plant.

At the same time, long transmission lines are being considered for harvesting renewable energy from remote locations and delivering it to major load centers. Paris et al. seem to have presented the



<sup>&</sup>lt;sup>2</sup> Tel.: +32 43669518, www.montefiore.ulg.ac.be/~ernst/.

<sup>0960-1481/\$ -</sup> see front matter @ 2013 Elsevier Ltd. All rights reserved. http://dx.doi.org/10.1016/j.renene.2013.01.032

first feasibility analysis of this kind [10]. Later, a study about the construction of a large hydro power plant at the Congo River (Inga Dam) in Central Africa and the transmission of the produced power to Italy was also reported [11]. The conclusion was that such a solution was both feasible and economically competitive. Similarly, in Ref. [12], the profitability of producing electricity from geothermal and hydro power plants in Iceland in order to transmit it and sell it to the UK was demonstrated. Currently, almost 20 years later, the two governments are discussing ways to realize this project [13]. In Ref. [6], it was also suggested that interconnecting Europe to power plants in regions with higher RES potential such as North Africa, Russia, and West Asia<sup>3</sup> could have a cost comparable to the current system. Ref. [14] focused on the Russian RES potential and argued that "an EU-Russian cooperation in the renewable energy field would present a win-win situation". Russian renewable energy could help to achieve the EU environmental targets, while, at the same time, "Russia could begin to develop a national renewable energy industry without risking potential price increases for domestic consumers". Significant network reinforcements, in the form of a Russian-EU Supergrid, would be necessary in such a case.

Concrete actions have been taken to exploit the benefits of interconnections. EU guidelines already encourage transmission projects such as the Baltic Ring [14]. Projects such as Desertec (www.desertec.org), Medgrid (www.medgrid-psm.com), and Offshore Grid (www.offshoregrid.eu) have been launched, in order to interconnect Mediterranean states with Europe and transfer renewable energy from the African deserts or North Sea to the major load centers. At the same time, initiatives such as Gobitec (www.gobitec.org) in Asia and Atlantic Wind Connection (www. atlanticwindconnection.com) in the USA aim to interconnect the Asian power grids or transmit off-shore wind energy to the US East Coast.

However, many of these ideas have still remained regional or inter-regional in nature, concentrating in Europe and its neighboring regions, North America, or Asia. Comparing the electricity network with networks of similar magnitude, such as the transportation or the telecommunications network, one realizes that several of them have already managed to span the globe. It seems that the only network of similar size which does not form interconnections over the world is the electric power grid.

This paper suggests the next logical step for the electricity network: the Global Grid. The energy needs of the Earth's population will continue to grow [15]. In the search for green electricity, new sites will be exploited, even further from the load centers and the current power grids. A point will be reached, where a RES power plant will be in equal distance from two power systems on different continents. A wind farm in Greenland, for instance, would be a realistic example of such a situation. Our analysis in Section 2.3 shows that connecting such a wind farm to both Europe and North America is a profitable solution. From there, an interconnected global power grid can start to form.

Searching the literature for similar concepts, in Refs. [16,17] intercontinental interconnections between Russia and North America or Europe and Africa have been discussed, which would eventually lead to a globally interconnected grid. The authors describe the benefits that would arise from tapping unused renewable potential from remote locations, by supplying the consumers with "cheap" energy, while they briefly mention opportunities stemming from the time zone and seasonal diversity. They further qualitatively investigate the feasibility of such

interconnections and the benefits to society due to the reduced carbon footprint. Similarly, the GENESIS project is described in Ref. [18], projecting a world where electricity will be generated from an abundant number of solar photovoltaics, and global interconnections will transmit the power to regions where there is night. Assuming a global electricity grid, the authors in Ref. [19] model the global solar and wind patterns based on realistic data and present simulation results. Their focus is on the optimal generation mix for a 100% sustainable electricity supply. Along with these studies, an initiative launched by the Global Energy Network Institute was developed to support such concepts, demonstrating the benefits of global interconnections and compiling related material (www.geni.org).

This paper introduces the concept from a more technological point of view, focusing on the transmission grid, while it also refers to transmission investments and network operation schemes. After an illustration of the concept as we envision it in Section 2, Section 3 will highlight the emerging opportunities for the Global Grid from a power engineering perspective. Section 4 will discuss transmission investments in a Global Grid environment, while Section 5 speculates about possible operational schemes based on the new market structures. After a brief discussion in Section 6, the paper concludes with Section 7.

## 2. The Global Grid: an illustration

Before continuing our analysis, the current section is devoted to a brief description of the Global Grid as we envision it. This will hopefully produce a better understanding of the proposed concept. Towards this end, a realistic example leading to intercontinental interconnections is also included. Fig. 1 illustrates a possible Global Grid. Issues pertaining to the power generation and transmission of the Global Grid are described below.

## 2.1. Generation – "Extreme RES"

We envision that the power supply of the Global Grid will depend on renewable energy sources. Large wind potential exists in off-shore locations, while deserts offer great opportunities for solar power plants. With the Global Grid, it will be feasible to connect these remote locations to end consumers. In a term equivalent to "Extreme Oil"<sup>4</sup> we will refer to such remote renewable power plants as "Extreme RES." We define "Extreme RES" as RES power plants in locations where the installation is more difficult than in current projects, or RES power plants for which the technology is not yet mature. Examples are airborne wind turbines [20], installations in deep oceans (e.g., Hywind [21]) and in Antarctica (e.g., Ref. [22]).

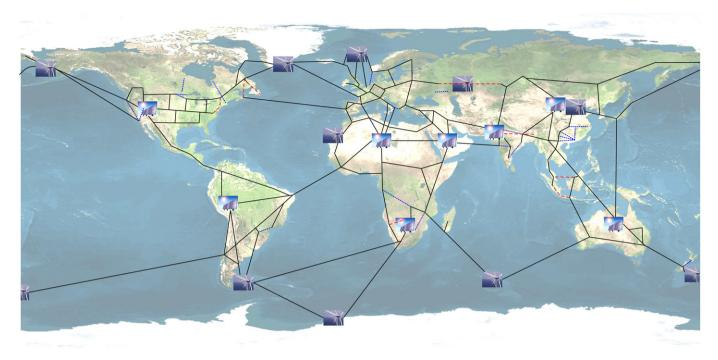
#### 2.2. Transmission

We anticipate that a power supergrid will be built, serving as a transmission backbone. The new grid should be of a meshed nature, interconnecting all regional power systems into one. Interested parties would be able to "enter" the Global Grid<sup>5</sup> and transmit power almost anywhere in the world.

<sup>&</sup>lt;sup>3</sup> The author has estimated the wind power potential of countries such as Kazakhstan, Russia, Mauritania and Morocco in the range of hundreds of Gigawatts for each country (1 GW =  $10^9$  W).

<sup>&</sup>lt;sup>4</sup> Extreme Oil is often used to describe the extraction of oil through unconventional oil fields or processes (e.g., deep oil drilling or oil extraction from the tar sands).

<sup>&</sup>lt;sup>5</sup> For the sake of readability, we will often abuse the term "Global Grid" within this paper to refer only to the new interconnections, necessary for the realization of the concept. However, the "Global Grid" vision includes also the currently existing electricity networks, which intends to unify in a global electricity network of the future.



**Fig. 1.** Illustration of a possible Global Grid. The blue dotted lines indicate the HVDC lines with a length over 500 km, that are already in operation. The HVDC lines over 500 km currently in the building/planning phase are indicated in dashed red lines (the list with the illustrated HVDC lines is not exhaustive). The location of the RES power plants has been based on solar radiation maps, average wind speeds, and sea depths (see Appendix C). (For interpretation of the references to color in this figure legend, the reader is referred to the web version of this article.)

Most of the lines forming this large network are expected to be High Voltage Direct Current (HVDC) lines or cables. There are three main reasons for this. First of all, HVDC cables are currently the sole solution for submarine long-distance transmission. AC cables can be laid for a maximum distance of ca. 60 km without reactive compensation, while current technologies for Gas-Insulated Lines<sup>6</sup> do not allow for a distance exceeding 100 km [23]. An additional reason is that long-distance HVDC lines have lower thermal losses than AC lines.

The third reason stems from the fact that non-synchronous areas are going to be connected. Power systems in different regions operate at different voltage frequencies. Coupling the systems at an AC level would not only mean the adoption of a global nominal frequency, but also that every regional power system would probably be more susceptible to the failure of a neighboring system. HVDC links can locally handle dynamic security problems, see Section 3.5, and act as a firewall for disturbances between the interconnected grids. Nevertheless, on land and within synchronous systems – or systems wishing to be synchronized – Ultra-High Voltage AC lines (UHVAC) as well as short segments of Gas-Insulated Lines could also be anticipated (e.g., Ref. [24]).

Several of the technologies required for the Global Grid are already relatively mature. For the rest, development is needed but no significant barriers are anticipated from the technical point of view. For example, additional experience might be necessary for the multi-terminal technology, which can connect several HVDC lines to one node. The development of deep undersea cables for bulk power transmission will also be required. In Ref. [25], additional technological challenges are identified which also apply to the Global Grid, such as the further development of HVDC circuit breakers, protection and control systems, as well as a standardized operating voltage level. Concerning the operating voltage level, we expect that a set of two or three different voltage levels would be required in a Global Grid environment.

#### 2.3. Wind farm in Greenland

Tapping the renewable potential in Greenland, as mentioned in Section 1, would be a realistic example of how we could progress to global interconnections. Undoubtedly, Global Grid interconnections would be constructed at several different locations, and perhaps earlier than a potential route through Greenland. Nevertheless, Greenland was selected here as a representative example due to its renewable potential, its proximity to Iceland, and the fact that it lies at equal distance from both Europe and North America. It should also be noted that all interconnecting sections along this route have comparable lengths or sea depth to currently existing projects (see Appendix B for more details).

Greenland's hydro power gross potential is approximately 800,000 GWh/year [26], orders of magnitude higher than the country's net electricity consumption of about 300 GWh in 2010 [27]. At the same time, the shores of Greenland experience high winds (above 8.0 m/s), while the relatively shallow waters should allow for the installation of off-shore wind farms, <sup>7</sup> Hydro power plants exhibit certain advantages over wind farms, as they are considered non-intermittent, with low operating costs and energy storage potential (i.e., pump-hydros). In comparison, for off-shore wind farms a capacity factor of about 40% should be assumed (as in Ref., e.g., [28]).

<sup>&</sup>lt;sup>6</sup> Gas-Insulated Lines (GIL) are a means of bulk electric power transmission at extra high voltage. AC conductors are encased in a metallic tube filled with SF<sub>6</sub> and N<sub>2</sub> gases. They are considered as a complementary solution to AC lines and cables, and are used when conventional AC transmission is not possible, such as densely populated areas, or along longer underground routes [23].

<sup>&</sup>lt;sup>7</sup> See Figs. C.2 and C.3. In Fig. C.3, the shores of Greenland are shown to have a depth between 0 and 500 m. We assume that there must be sites near the coast where the water depth will be suitable for a wind farm installation.

Nevertheless, for this analysis we focus on the wind farm scenario, so as to account for the less favorable case. Thus, we assume that a 3 GW wind farm off the east shores of Greenland is feasible. We further assume that some investors have decided to connect the wind farm with a 3 GW line to Europe through Iceland and the Faroe Islands. It should be noted here that Ref. [12] has already shown that the Iceland-UK interconnection is a viable option, while the two governments are currently discussing its possible realization [13]. The question in this analysis is whether a connection with North America would be profitable, taking into account that the wind farm will be able to sell its produced power always at peak price (50% of the day to Europe and 50% of the day to North America). Searching for similar ideas, we found that such a concept has already been proposed in Ref. [29], where the author suggests that Greenland's significant wind potential can be tapped and sold to both continents at peak prices. In this paper we carry out a cost-benefit analysis to support this argument. Through our analysis in Appendix B, it seems that the costs per delivered kWh would increase by 21%-25% in case the wind farm is connected to both continents. If off-peak prices are half of peak prices, the revenues will increase by 31%-33%. Meanwhile, the transmission path North UK-Canada will have a transmission capability of about 20 TWh per year, whereas the wind farm only produces about 10 TWh. Opportunities for electricity trade between the continents will emerge, generating a significant amount of additional revenues. With these considerations, connecting the wind farm with both continents could be a profitable investment.<sup>8</sup> Similar results, if not more favorable, are expected for the case of connecting Greenland's potential hydro power plants.

## 3. Opportunities

The main driving force behind the Global Grid will be the harvesting of remote renewable sources. However, going global allows multiple new opportunities to emerge, providing a significant incentive for the successful implementation of this concept. A brief analysis of some of them follows.

#### 3.1. Smoothing out electricity supply and demand

A typical daily load curve has one or two peaks of power demand around midday, while at night, the demand can fall by up to 50% of the daily peak power. Assuming a large wind power penetration, high winds during the night can lead to excess electricity production which cannot be absorbed by the grid. In this case, "green" power which cannot be stored would be irrevocably lost (for storing electricity see Section 3.3). Such effects can be mitigated or even vanish by the intercontinental interconnections which the Global Grid advocates. Due to time differences, when the night - and the electricity consumption - falls in Europe, in America it is still noon and the power consumption is at its peak. Interconnections between the two continents can take advantage of the total available power and transfer it where it is needed. In this way, the exploitation of the RES potential can reach 100% over the whole year.

With the assumptions documented in Appendix A we estimate the cost of a 5500 km, 3 GW submarine cable to be in the range between  $\in 0.0166$  and  $\in 0.0251$  per delivered kWh. For a distance equivalent to the distance between Halifax, Canada and Oporto, Portugal, the cost could fall to  $\in 0.013$ /kWh. Ref. [28] calculated that

the costs for RES in 2020 will start from *below* \$0.04/kWh and reach a maximum of \$0.13 per delivered kWh. On the other hand, the costs of conventional (mainly fossil) generation in the US will be around \$0.08/kWh and along with the incurred social costs, will total \$0.14 per delivered kWh. If we incorporate our line cost projections into these costs (in US\$<sup>9</sup>: \$0.023/kWh and \$0.035/kWh), it seems that, except for the most expensive RES generators, it would be more economical for the US to import RES power from Europe than operate its own fossil-fuel power plants.

#### 3.2. Minimizing power reserves

Power system regulations around the world require the availability of power reserves, for frequency and voltage control, in order to balance load variations and deal with contingencies. Currently, mainly generators provide such services, usually referred to as ancillary services. After the unbundling of the electricity industry, ancillary services markets have been established in several areas, from where the regional Independent System Operators (ISO) are expected to procure the necessary power reserves (e.g., www.swissgrid.ch; www.ercot.com). At the same time, however, with the increasing penetration of RES, it is expected that the amount of necessary reserves for load following and balancing purposes could increase [30].

A higher amount of reserves is usually necessary during the day, as a high industrial and commercial activity takes place then. During the night, the load varies to a significantly lesser degree, and the need for maintaining – and using – reserves is lower. The existence of interconnections around the globe would help to decrease the amount of necessary power reserves within a region. For example, a significant part of the capacity withheld as control reserves from local generation sources during the day in Europe can be provided through, e.g., the interconnections with the US. During the night, the US consumes substantially less power and needs a lower amount of reserves. Thus, available control power could be provided across the Atlantic. An additional advantage is that the power sources in Europe, having more available capacity to offer, would be dispatched in a more optimal way. This would result in a decreased total generation cost and reduced power losses, which would in effect lead to a decreased electricity price for the end consumer.

It could be perhaps argued at this point that the outage of global interconnecting lines should be considered as a severe contingency and might lead to an increase in the necessary level of reserves. Indeed, the loss of a large HVDC line could exceed the loss of a large power plant in terms of power capacity. However, such interconnections are intended for connecting large interconnected systems. Taking the European power system as an example, it consists of several control areas interconnected with each other. Each area is expected to have a sufficient amount of control reserves available so that the outage of an element (e.g., a generator, a line, etc.) would have no impact on the neighboring areas [31]. Equivalently, the areas interconnected by the Global Grid interconnections, e.g., the European with the American power system, should follow a similar rule. The reserves should now be withheld by, e.g., the whole European system and distributed to the individual areas. As a result, the loss of a Global Grid interconnection should have a significantly smaller effect than the loss of a power plant in a single area.

At the same time, such interconnections provide an additional source of control power. As a result, significant cost savings could emerge, as the building of additional "peaking" gas power plants for balancing renewable energy could be avoided. This has been

<sup>&</sup>lt;sup>8</sup> In the following sections, we will often use as an example the connection of Europe to North America, either through a wind farm or by a direct line. The proposed concept, nevertheless, applies to all possible interconnections around the globe, even if not explicitly discussed in this paper.

 $<sup>^9\,</sup>$  Exchange rate 2011: 1 USD = 0.7119 €.

investigated by the authors in Ref. [19] who compared the necessary conventional power plants in the presence or not of interconnecting lines between regions. Their results for both the European and a potential Global Grid showed that through interconnections the need for dispatchable conventional power plants could be reduced by two to eight times.

#### 3.3. Alleviating the storage problem

Transmission grid studies already incorporate storage options in their projections for the future (e.g., Ref. [3]). Bulk quantities of storage will be necessary for absorbing non-transmissible power and relieving congestion. Although hydrogen storage and redox-flow batteries are also considered, the technologies most likely to assume this role are pump-hydro power plants and compressed-air energy storage systems (CAES) [3]. However, most of the available pump-hydro locations near load centers have already been exploited, while CAES has to deal with the limited number of appropriate sites and, at least for the time being, its lower efficiency ( $\sim$  50%-70%) [3].

The HVDC links of the Global Grid have the potential to alleviate the storage problem in future power systems by absorbing excess power (i.e., with a low price) and injecting it into regions where it is needed more. In terms of efficiency, the losses of an Ultra-High Voltage DC line (e.g.,  $\pm 800$  kV) amount to about 3% for every 1000 km [32]. This would imply that a 6000 km HVDC line with the current technology has a better efficiency than pump-hydro or compressed-air energy storage.

It could be argued at this point that, neglecting the limited availability of suitable locations, the costs for building bulk storage systems would be significantly less than the costs for a submarine intercontinental power line. In the case of hydrogen storage or redox-flow battery storage, based on the costs described in Ref. [3], p. 441–444, a long HVDC line is a cost-competitive option. CAES and pump-hydro power plants cost less per installed kW. Nevertheless, for an appropriate comparison, it is necessary to consider also the following three factors. In terms of capacity, an HVDC line has the capability of supplying (or absorbing) energy continuously for 8760 hours a year, as it does not need to replenish energy offered earlier. Furthermore, it can generate profits during the whole day, and in both areas that the line connects. An additional factor that needs to be taken into account is the necessity for grid reinforcements. Investigating the integration of additional RES, in Ref. [3], it was shown that even if there was storage able to absorb 100% of the excess power, 65% of the proposed grid reinforcements would still be necessary. If the Global Grid interconnections could be designed in conjunction with such reinforcements, significant cost savings could arise.

Additionally, further benefits related to storage can emerge from the Global Grid concept. In Ref. [10], the authors refer to untapped hydro potential in remote places in Africa, Siberia, and Alaska. Global interconnections, as also suggested in Ref. [17], might facilitate the exploitation of these sites. Considering the significant hydro power potential in Greenland [26], our analysis in Section 2.3 provides some further hints on such interconnections.

#### 3.4. Reducing the volatility of the electricity prices

Because of the intermittent nature of RES, and particularly of wind power, higher volatility of electricity prices is expected in the future [3]. Examples of very high prices, or its opposite, negative prices, have already been observed in power exchanges, e.g., Ref. [33]. The existence of several interconnections between the grids can substantially mitigate such extreme phenomena. Interconnecting lines can supply missing power in the case of high demand, or transmit excess power to where it can be absorbed. In this way, electricity variations will be minimized and the consumer can enjoy a relatively constant and, on average, lower price.

It could be argued at this point that consumers, during the night hours, will be subjected to higher prices, as electricity will be sold to high-price areas, driving also their electricity prices up. Detailed studies based on price data from existing interconnections should be carried out in order to identify more accurately the effects of this. We speculate that the mean price will fall, as the price increase during the night should be less than the decrease they will enjoy during the day (during the day expensive peak units can be replaced by the interconnections). Nevertheless, initial analyses of the NorNed link operation, an HVDC line connecting Norway and the Netherlands since 2008, indicated no significant change in the price levels for either country, because "capacity considerably greater than that of NorNed may be required to achieve the desired effect [i.e., a reduction of the price volatility]" [34]. Such findings emphasize the need to move to a more interconnected power grid, as envisioned in the Global Grid concept.

## 3.5. Enhancing power system security

The Global Grid can enhance the security of the power system in several ways.

First of all, it can assist in congestion relief, thus also eliminating the congestion costs incurred by the system. Here one should, however, be careful. Such a grid, can also induce congestion in the underlying AC grid if it is not designed correctly. Ways to avoid this follow two directions. The first is to design the HVDC grid with multiple injection points, so that the power can be distributed (or absorbed) in a much wider area and then supplied to the consumers. The other direction is to reinforce currently weak network points in the underlying AC grid in order to be able to sustain the high power flows which might occur.

The Global Grid can also have a positive effect on the robustness of the network with regard to failures of transmission components. Indeed, the Global Grid builds new "bridges" between the power systems. A more interconnected power system leads, in general, to increased security, as new paths are created in order to serve the energy. The probability that a loss of a line will lead to an area blackout will be decreased. On the other hand, it could be argued that new couplings between networks, even at a DC level, could allow the propagation of disturbances, eventually leading to a global blackout. Measures to prevent such phenomena, even if they would only occur rarely, are a challenge to be addressed.

HVDC interconnections can also mitigate problems pertaining to the power system's dynamic behavior. Important advantages arise from the new HVDC technologies (Voltage Source Converters), as they allow independent control of the active and reactive power. As a result, the Global Grid injection points can be foreseen to serve as reactive power providers, assisting locally in the voltage stability of the underlying grid. Furthermore, the HVDC interconnections can assist with transient stability problems. Such problems usually occur after disturbances (e.g., a short-circuit) and perturb the balance between the mechanical (input) and electrical (output) power of the machines<sup>10</sup>. Machines with greater mechanical power than electrical power accelerate, while in the opposite case, they decelerate. The acceleration/deceleration results in a perturbation of the machines' rotating speed and a deviation from the nominal frequency. This effect is usually referred to as a loss of synchronism. If an HVDC interconnection is located near such a machine, through its active power flow control, it can absorb electrical power if the machine

<sup>&</sup>lt;sup>10</sup> Machines, or synchronous machines, are often used terms in the transient stability context, denoting the generators.

accelerates, or inject additional power if the machine decelerates. In this way, it could possibly prevent the loss of synchronism.

## 3.6. Additional benefits and challenges

An HVDC grid has the advantage that it can be superimposed over the existing AC power grid, connecting point-to-point isolated power plants with major load centers (e.g., cities or "megacities"). As a result, bulk power can be transmitted directly to where it is most needed, with less power losses and without overloading other lines or substations.

Countries with increasing energy demand and a high carbon footprint, but with lower RES potential, could benefit from the global interconnections by importing green power. In the long run, economic benefits can emerge, as conventional fuel costs, with the addition of carbon taxes, will increase compared with the lower operating costs of the RES plants.

The Global Grid can also have an effect on increasing global cooperation, with several positive effects on the political and commercial dimensions. A significant RES potential exists in countries with developing economies. The concept proposed here can stimulate investments in these regions, and considerably assist their local economies. For example, due to the abundance of solar power in the African deserts, a significant part of this electricity can cover all the energy needs of the local population or be employed for the desalination of salt water and the mitigation of water shortage problems.

Nevertheless, the emergence of the Global Grid also creates challenges which need to be addressed. Ref. [35] identifies issues with which a European supergrid would be confronted. Several of these also apply in the case of a global electricity network. For instance, the author refers to the fear that certain regions "will become once again reliant on an overseas source of energy – as with oil from the Middle East or Russian gas", or that the HVDC links might become a target for terrorist attack. He further notes the concerns about possible political unrest in regions with abundant renewable potential. Still, the author emphasizes that electricity cannot be stored for long periods – as with oil – and, thus, he expects that there should be less room for conflict. In addition, he argues that the European supergrid "would only carry a proportion of the power demand, and that, like the Internet, it could have multiple network pathways" [35]. A similar concern about the loss of a Global Grid interconnection has been addressed in Section 3.2.

The multiple network pathways present an additional opportunity of the Global Grid, as they would allow for the diversification of the energy supply. Each region will be able to absorb energy from many different sources. As a result, not only the security of supply should be enhanced, but also competition between different suppliers can be established. Competition and the abundance of RES in many different world regions should diminish the strong dependence on certain countries for primary energy sources.

### 4. Investments

Probably one of the concerns when one envisions a Global Grid is its cost. The necessary infrastructure for the realization of the Global Grid involves investments in the range of billions of dollars for each interconnection. This is, however, comparable to current investments in the energy sector. Projections estimate the creation of a European offshore grid, connecting a large number of wind farms in the North Sea, at about  $\in$ 70–90 billion ( $\in$ 1 billion = 10<sup>9</sup>  $\in$ ) [36]. The fourth generation Olkiluoto nuclear power plant in Finland has an estimated cost of about US\$4.2 billion [37], while assumptions place the cost of the deepest offshore oil platform in the world around US\$6.7 billion [38]. At the same time, the European Union (EU) estimates that *new* electricity infrastructure will require investment costs of  $\in$ 140 billion until 2020 [39]. In total, the EU projects investments in the range of  $\in$ 1 *trillion* for the European energy sector in order to "meet expected energy demand and replace aging infrastructure" ( $\in$ 1 trillion = 10<sup>12</sup>  $\in$ ) [40]. To increase the investments in the transmission infrastructure is a critical priority also for the US [41].

Considering the case of NorNed, in the first two months of operation NorNed generated revenues of  $\in$ 50 million,<sup>11</sup> about 12% of the invested capital [42]. The revenues can be translated to about  $\in$ 0.0556 per delivered kWh (with the same assumptions as in Appendix A). Considering our calculated costs for submarine cables, and revenues similar to NorNed, the income for each delivered kWh along a 5500 km line would exceed 2–4 times its cost.

In the following paragraphs we will briefly describe the possible investment schemes with regard to the electricity transmission network, and subsequently, discuss the application of the investment schemes within the Global Grid environment. For a short survey on transmission investment mechanisms, the reader may refer to Ref. [43], and for more detailed information to e.g., Refs. [44–46]. We focus on two main investment options: regulated investment, and merchant transmission investment. We further mention additional investment alternatives, already provided for in electricity network regulations, and which could also be applicable to this concept.

#### 4.1. Investment mechanisms

Two main investment options exist with respect to transmission infrastructure: the regulated investment, which is the most common kind of transmission investment, and the merchant transmission investment, which emerged after the restructuring of the electric power industry. In Europe, DC interconnections such as NorNed and BritNed (which connects the UK with the Netherlands) seem to follow the merchant transmission investment model. A mix of these two investment schemes, with part of the capacity subject to regulation and the rest available for generating profits from trade, can also be anticipated. Such an option is already provided for in the EC regulations (see Ref. [47], Art. 7.(4b)).

#### 4.2. Investments in the Global Grid

We anticipate that most long intercontinental cables will be implemented under a regulated investment regime. Based on the analysis in Section 3.1, global interconnections for transmitting RES power seem a cost-competitive option. Therefore, and in conjunction with the increased amount of renewables they facilitate, we expect that they should increase social welfare and be eligible for a regulated investment. Furthermore, regulated investments in long cables may be more favorable than merchant investments on two accounts. First, the capital intensive nature of these interconnections induces a significant amount of risk that a private consortium might not undertake. At the same time, the expected revenues from electricity trade in comparison to the costs per delivered MWh of a long submarine cable (e.g., 5500 km), although potentially higher, may not provide for an attractive private investment, in a first phase.

For instance, based on the cost projections of Appendix A, the cable could be a competitive option for participating in the daily spot auctions, where the difference between peak and off-peak prices exceeds  $\leq 30$ /MWh (e.g., European Power Exchange, www.epexspot. com) and can surpass US\$100/MWh (e.g., PJM Interconnection [6/6/2011], www.pjm.com). Day-ahead markets, although not so volatile,

<sup>&</sup>lt;sup>11</sup> NorNed is the DC link connecting Norway with the Netherlands. Data about its subsequent operation were not available. In the business plan drawn for the project, the expected revenues were initially estimated at about  $\in$ 64 million per year.

exhibit a peak—off-peak difference between  $\in 20$  and  $\in 50/MWh$  (depending on the area congestion), which leaves room for a profitable operation of the cable under conditions. A long-term contract though, for such a long line, would probably not generate any profits under current circumstances. It could therefore be expected that a private initiative may require higher profit margins, or less risk, in order to undertake such an investment.

With the increasing integration of renewable energy sources, which essentially have a near-zero marginal cost, it can be argued that the opportunities for price arbitrage could disappear. Indeed, this could be true for long-term contracts and day-ahead markets. However, as uncertainty for the delivered energy increases due to the intermittency of RES, larger energy volumes will be traded in the highly volatile intra-day spot markets. Therefore, it is expected that a significant amount of the line's profit will result from arbitrage in intra-day spot markets.

Merchant investors could successfully launch smaller-scale projects, which would not only complement but also facilitate the Global Grid (e.g., inter-regional HVDC interconnections up to 2000 km). For example, assuming that state capital will fund an interconnection between Europe and North America, independent initiatives could invest in an HVDC line between the UK and France, or between France and Italy. These smaller interconnections, on the one hand, could benefit from the existence of the intercontinental line by trading power from North America to Central Europe and the reverse. On the other hand, the same interconnections would further allow the Global Grid to expand, since interconnections from Italy with Africa and the Middle East would be facilitated. As power flows may have more than one alternative route to follow, we expect that competition between the lines will exist.

Here it should be noted that an increasing number of interconnections could reduce the price volatility and, thus, discourage additional merchant investors. On this account, according to Ref. [25], regulated investments are expected to also be necessary for the European supergrid, mentioning that "the incentive for a merchant investment will decrease not allowing the full benefits from an integrated European grid to be realized." On the other hand, studies have shown that the NorNed interconnector had no significant effect on prices during its first two years of operation, concluding that a substantially larger capacity might be necessary to achieve reduction in price volatility [34]. Concerning the long submarine interconnections of the Global Grid, we find the argument about the reduction in price volatility reasonable, although this effect would possibly be more difficult to occur due to the magnitude of the networks.

An option for the Global Grid would also be a mix of regulated with merchant investment, or alternatively, a subsidy scheme. This is the case for the NordBalt interconnection, between Sweden and Lithuania. The European Union supports the project, with  $\in$ 131 million, which compares to its total budget of  $\in$ 550 million [48]. Similar subsidies, scaled up with respect to the budget, can be envisioned for the Global Grid interconnections.

Literature concludes that developing good regulatory mechanisms which will also provide opportunities for merchant investors to develop projects seems to be a good solution, but at the same time a significant research challenge [46,49]. The regulation – or non-regulation – of the Global Grid investments remains equally a challenge.

#### 5. Operation

Besides competition, both within the region and between the lines, interconnectors could facilitate the establishment of market couplings, eventually leading to a common global market environment. For instance, NorNed and BritNed in the European region, along with the existing interconnections, led to the coupling of the Nordic and the UK electricity market to Central Europe, forming and expanding the Central West European electricity market (CWE, see www.casc.eu). The NordBalt interconnection aims at connecting also the Baltic Market with the CWE [50].

In the following paragraphs we will outline possible operation schemes of the Global Grid.

#### 5.1. Organization of a global market environment

Within the Global Grid context, we anticipate the need for having the activities between the regional regulators coordinated by a common coordinating body. We envision the establishment of a new body, which we will call the "Global Regulator", that will assume a supervisory role. Its main responsibilities would be to provide a forum for communication among the interested parties, coordinate investments, and ensure a competitive market environment.

During the construction of the first interconnections, the Global Grid could operate in a more decentralized way, either with explicit auctions, or coupling two markets through an implicit auctioning system.<sup>12</sup> However, as soon as the Global Grid acquires a more meshed form, we anticipate that conditions would be more favorable for centralizing the coordination of electricity trade. We identify two possible options for the organization of a Global Electricity Market. In both cases, we envision the establishment of a new regulating body, the "Global System Operator". The Global System Operator could have similar responsibilities to the currently existing Independent System Operators.

The first option we could envision is a hierarchical market model, where we distinguish the DC grid from the underlying regional AC networks. A Global Market can be formed in which each regional market participates as an individual player. The Global System Operator, in charge of the global market clearing, will clear the market and assign the corresponding amounts of power to each player. Here, considerations should be made on a fair and transparent way that the HVDC flows can be calculated. Then each regional market, assuming the injection/absorption of the HVDC links as given, will receive the bids of the local generators and consumers and clear its own market under the local constraints. The advantage of such a scheme is that the structure of each regional market does not need to be significantly modified. An alternative is a more "horizontal" operation of the global market. A Global Power Exchange could be established to facilitate power trade. Entities around the globe will be able to participate in this global market and offer bids for power supply or demand. In this case, the induced power flows will not be taken into account during the market clearing, thus keeping the complexity of such a scheme low.

A feature of the Global Grid could also be the participation in ancillary services markets, allowing its users to place bids for offering active or reactive power<sup>13</sup> in the regional ancillary services markets. In this context, we also envision the establishment of a Global Ancillary Services Market. Such functions can be facilitated if the HVDC line buys control power from another control market, in the sense of arbitrage.

<sup>&</sup>lt;sup>12</sup> For more information about capacity allocation mechanisms, refer to Refs. [51,52].

<sup>&</sup>lt;sup>13</sup> HVDC lines equipped with Voltage Source Converters are able to control the active power independently from the reactive power. Reactive power is necessary in order to deal with voltage instability, which is usually a local phenomenon requiring local actions. Therefore, the provision of reactive power will most probably be limited to the market area to which the HVDC injection point belongs; by comparison, the active control power could, under certain assumptions, be offered to regions different from the injection point of the HVDC line.

#### 5.2. Challenges in operation

Considering the operation of a globally interconnected HVDC grid, with several actors and owners, in this paragraph we identify issues that would need to be addressed if we decide to move towards a Global Grid. For example, a market model needs to be (re)designed for the coupling of the Global Grid with the underlying AC grid. How would the pricing in the multi-terminal nodes take place and how would the capacity of multiple parallel HVDC links be allocated? A harmonization of the regional markets or, alternatively, the coupling of the different market structures should also be investigated. Furthermore, the oligopolistic behavior of the power producers in a global market environment should be studied: will they retain market power or is the Global Grid leading closer to perfect competition? In a similar sense, are the HVDC link owners going to attain market power? Different regulations might need to be developed and tested in order to identify one which will not permit monopolistic/oligopolistic behavior on the part of merchant investors.

Concerning the market operation with increased RES integration, a more detailed study about price fluctuations needs to be carried out. Current market designs exhibit inefficiencies as more renewable production with near-zero marginal cost participates in the market operations. Peak and off-peak prices may not be driven by the demand fluctuation in the future, but rather by the availability of renewable generation. Different price patterns may emerge, which will probably be dependent on the residual demand.<sup>14</sup> Still, global interconnections can increase the reliability of the energy supply, and benefit significantly from fluctuations in the residual demand between the regions they connect.

Studying the effect of the Global Grid on security is an equally important aspect. Methods that will adapt the current control and security mechanisms in order to take advantage of the overlying HVDC grid should be considered. For example, it needs to be investigated whether the provision of control power from the HVDC line will be necessary for the operation of the Global Grid. At the same time, the possibility of a global blackout, its effects and methods to prevent it, should also be studied.

## 6. Discussion

Alternatives of the Global Grid for the global energy supply of the future can also be envisioned.

A reasonable assumption would be to continue with the "business as usual", where fossil fuels and nuclear energy will account for the majority of the energy supply. Nevertheless, increasing environmental awareness, the approaching decline of world oil production (peak oil), increasing prices, and the concerns for oil and gas security of supply are changing the current paradigm and will probably lead to increased penetration of renewable energy sources.

A different alternative would be to focus solely on dispersed generation power plants, following the current trend. This alternative, among several other advantages, alleviates the need for investments in transmission lines, allowing the energy to be locally produced and consumed. Although it is widely assumed that due to the economies of scale, the cost of investing in such renewable energy technologies will continuously fall, in Ref. [53] it is suggested that in the long run a flattening out or a U-shaped curve for production costs would be more likely. According to the author, "[in Spain] the increases in technological performances and installed capacity per turbine did not compensate for the decrease in resource quality and availability", and this resulted in an increase of the wind power production costs from  $5.1-6.5 \in c/kWh$  in 2005 to an estimated  $5.6-7.0 \in c/kWh$  in 2010. A reasonable assumption, following this argument, would be that a break-even point will exist in the future, where tapping energy from remote locations with abundant resources, would be competitive with new RES installations near the load centers. Therefore, we would expect that harvesting these remote resources would complement and reinforce the efforts currently being taken towards a more "green" energy future.

Undoubtedly, a global electricity grid is not the sole option for covering the global energy demand in the future. Several new gas pipelines have recently become operational or are in planning phase in Europe, Asia and elsewhere (e.g., NordStream (www.nordstream. com), SouthStream (www.south-stream.info), Central Asia-China [54]), as natural gas is becoming increasingly important in the global energy mix. In a high-RES energy future, mixing hydrogen with natural gas could be envisioned as alternative for such a network. The main advantage of this option is that gas can be stored for longer periods than electricity, and, thus, provide a non-intermittent source of energy. Although at greater sea depths it is questionable if the construction of gas pipelines is more favorable than submarine cables, still, the option of a global gas pipeline network which could primarily facilitate the transport of "green" energy could also be investigated.

Assuming the need to harvest significant amounts of energy from remote locations will exist, an alternative energy carrier, as already mentioned, could be hydrogen. For example, "green" electricity could electrolyze water and produce hydrogen. Hydrogen could then be transported by conventional means and transformed back to electricity by fuel cells near the load centers. However, at the moment, the round-trip efficiency of such a scheme is relatively low (about 32% according to Ref. [3]).

Thus, we expect that the Global Grid will be one of the most probable alternatives, as we move towards an ever increasing share of RES in the electricity production.

The first interconnections have already started to be constructed independently (e.g., NorNed, BritNed, etc.), focusing on the benefits and impacts at a regional level. Several line reinforcements will be necessary in any case, for the integration of new RES plants in every region. We argue that it will be beneficial to consider synergies with a possible Global Grid even in the planning stages. As the network of HVDC lines expands and connects larger regions, regional power systems must start to explore in more detail the opportunities a meshed global HVDC grid can offer.

## 7. Conclusions

The Global Grid advocates the connection of all regional power systems into one electricity transmission system spanning the whole globe. Power systems currently are forming larger and larger interconnections, while ongoing projects plan to supply, e.g., Europe with "green power" from the North Sea or the African desert. Environmental awareness and increased electricity consumption will lead more investments towards renewable energy sources, abundant in remote locations (off-shore or in deserts). The Global Grid will facilitate the transmission of this "green" electricity to the load centers, serving as a backbone. This paper has focused on the introduction of the concept from a technological point of view and has highlighted the multiple opportunities that emerge. Studying the possibility of a submarine cable connecting Europe with North America, we showed that, except for the most expensive RES generators, it would be more economical for the US to import RES power from Europe than to operate its own fossil-fuel power plants. This paper has also briefly discussed investments and market operation in a Global Grid environment.

Concluding the paper, we argue that the first working groups to examine in more detail several different aspects of the Global Grid

<sup>&</sup>lt;sup>14</sup> The residual demand is defined as the actual demand minus the renewable energy supply.

should start to be formed. Studies could be carried out on a technical, economical, and societal level in order to substantiate the benefits and the challenges that need to be addressed. More detailed feasibility studies, for different world regions, will need to be carried out. The risks that such projects would entail need also to be quantified and incorporated in the studies. The research community could also actively participate in order to tackle the emerging problems and develop the necessary methods and tools that could facilitate the Global Grid.

### Acknowledgments

This paper was not funded by any interest group, company, or government agency. The authors would like to thank Prof. Louis Wehenkel, Dr. Thilo Krause, and the reviewers for their helpful comments.

#### Appendix A. Cost of a long-distance submarine cable

In this section we attempt a rough estimation of the costs for a submarine HVDC cable. Several studies have already tried to identify such costs. In Ref. [55], p. 133 the cost of an HVDC 1000 MW.  $\pm$ 400 kV. 100 km bipolar cable was estimated at around US\$126.7 million, which is about €1.36 million/km in 2007 prices.<sup>15</sup> Regarding the converters, the authors (p. 66) suggest that the costs of a  $\pm$  350 kV, 1000 MW terminal should be equal to  $\in$  115 million and of a ±500 kV, 3000 MW terminal to €242 million (2007 prices). Consistent with that, in Ref. [56] terminal costs in the range between €150 and €350 million are assumed (onshore or offshore terminal), but the authors mention that submarine cables can cost "up to" €2500 million per 1000 km. Their assumptions are based on Ref. [57]. More specifically, in Ref. [57], p. 24, the costs of a 5000 MW HVDC sea cable are estimated to be about €2500 million/1000 km when operating at ±600 kV and €1800 million/1000 km when operating at  $\pm 800$  kV. The costs of the respective terminal converters are estimated to be about €250-350 million. In Ref. [28], the authors made a detailed analysis about the HVDC overhead line costs. Based on this analysis, they subsequently outlined low-, mid- and high-cost cases for HVDC cables, with costs ranging from €0.81 million/km to €4.17 million/km for a 3000 MW HVDC submarine cable.<sup>16</sup> The costs for the converters were in the range of €200–310 million. In Ref. [12], costs in the range of €419–456 million/1000 km are mentioned<sup>17</sup> including transportation and laying for a  $\pm$ 450 kV, 600 MW cable, while the costs for a  $\pm450$  kV, 1200 GW terminal converter are assumed equal to €301 million.

Table A.1 presents the costs of five existing (and planned) submarine HVDC links. NorNed is the longest submarine cable to date, connecting Norway with the Netherlands. SAPEI is currently the deepest submarine cable in the world, connecting Sardinia with mainland Italy. BritNed connects the UK with the Netherlands and has been in operation since April 2011. NorGer, connecting Norway with Germany, is still in the planning phase, with estimated project completion in 2015. Also planned is the NordBalt cable, between Sweden with Lithuania, connecting the Baltic electricity market with the Nordic and the European market. Completion of the NordBalt cable is projected for 2015/2016.

Costs of HVDC submarine projects	<i>.</i>
----------------------------------	----------

_						
	NorNed	SAPEI	BritNed	NorGer	NordBalt	
	±450	$\pm 500$	±450	450-500	±300	Voltage (in kV, DC side)
	700	1000	1000	1400	700	Capacity (MW)
	580	435	260	570	450	Length (km)
	410	1600	n/a	410	n/a	Maximum sea depth (m)
	€600 <sup>a</sup>	€750 <sup>b</sup>	€600 <sup>c</sup>	€1400 (±30%) <sup>d</sup>	€550 <sup>e</sup>	Cost (in millions)
	€300 <sup>g</sup>	€450 <sup>g</sup>	€300 <sup>g</sup>	€680-1520 <sup>g</sup>	€270 <sup>f</sup>	Cost without converters <sup>h</sup>
						(in millions)
	€0.52	€1.03	€1.15	€1.19-2.67	€0.60	Cost/km (in millions)
-						

<sup>a</sup> Ref. [58].

<sup>b</sup> www.sapei.it.

<sup>c</sup> Ref. [59].

<sup>d</sup> Planning phase; Ref. [60].

<sup>e</sup> Planning/construction phase; Ref. [48].

<sup>f</sup> Both for cable supply and installation; Ref. [50].

<sup>g</sup> The cost of each terminal converter was *assumed* equal to  $\in$ 150 million, based on the lower limit of the mentioned studies, although one would expect that the cost of the NorGer terminal stations could be somewhat higher.

<sup>h</sup> We assume that these costs correspond to the manufacturing and *installation* of the cable.

We observe that the projections in Ref. [55], although slightly overestimated, are in line with the calculated costs of existing projects. Consistent with the costs of NorNed are also the assumptions in Ref. [12]. For higher capacities, the authors assume parallel lines of 600 MW, which bring them in line with SAPEI and BritNed, although with slightly underestimated costs. It should be, nevertheless, noted, that they have assumed higher costs for the converters than we did in Table A.1. Comparing the  $\pm 600$  kV option of Ref. [57] with Table A.1, which has a similar voltage level, we note that the costs are overestimated. But it should be taken into account that in Ref. [57] the authors refer to costs for a 5000 MW line. It is also worth mentioning that in the NordBalt link, where the cable cost was known, the cost of the *two* converters could be estimated at around  $\in$ 280 million, similar to our assumptions.<sup>18</sup>

With these considerations in mind, we distinguish two cases for our calculations. In both cases we assume a 3000 MW,  $\pm$ 800 kV submarine cable with a length of 5500 km. Note that the distance from Halifax, Canada to Oporto, Portugal is 4338 km, while the distance from New York City to Oporto is 5334 km. We selected the  $\pm$ 800 kV option, as we believe that for long-distance transmission, higher voltage levels will be adopted. As a high-cost case, we assume a cost of €1.8 million/km for our 3000 MW line, the same as what was suggested in Ref. [57] for a 5000 MW sea cable. As a lowcost case, we assume the maximum cost of the completed HVDC projects in Table A.1. This is €1.15 million/km. The rest of the cost assumptions will be the same for both cases.

Due to the higher voltage and the large capacity of the line, we assume the cost of each terminal converter to be  $\in$ 300 million. Regarding the line thermal losses, in Ref. [57] 2.5% per 1000 km is suggested, while in Ref. [32], it is mentioned that it is less than 3% for a similar line. We select a value closer to the upper limit, i.e., 3% per 1000 km, while each of the terminals has additional losses of 0.6% [12,62]. In our calculations we also incorporate the availability of the line due to unscheduled outages, equal to 99%, as suggested in Ref. [63].<sup>19</sup> In a memo during the design of the NorNed cable, it was concluded that the "technical lifetime expectancy [is] *in excess* of 40 years for an HVDC system with submarine cables" [64]. Consistent with that, NorGer [60], as well as Ref. [12], assume

 $<sup>^{15}</sup>$  The year 2007 was selected for consistent comparison with the rest of the studies and the implemented projects (e.g., NorNed, SAPEI and BritNed were launched or commissioned between 2006 and 2009). Exchange rate: 1 USD = 0.8587  $\in$  in 4/1997 (www.x-rates.com) and average Euro inflation rate of 2.24% from 1991 to 2010 (http://www.tradingeconomics.com/euro-area/ inflation-cpi).

<sup>&</sup>lt;sup>16</sup> Exchange rate (2007): 1 USD = 0.6808 €.

 $<sup>^{17}</sup>$  2007 prices 1 GBP = 1.40219  $\in$  in 1992. Average Euro inflation rate of 2.24%.

 $<sup>^{18}</sup>$  In Ref. [61], nevertheless, it is mentioned that the total cost of the two converters was €147 million, with the remaining €130 million being – obviously – allocated for other costs.

<sup>&</sup>lt;sup>19</sup> The authors in Ref. [12] assume an availability of 92.2%–96.4%; however, significant advances in cable technology have taken place during the last two decades.

a similar lifetime for their project. Our assumptions follow the same line, adopting a life expectancy of 40 years. Additionally, a 3% discount rate was assumed, as recommended by Ref. [65], p. 9. The last parameter we take into account is the number of hours per day that the line can operate at full capacity. In the auction rules of NorNed [66], the "Ramping Constraint Interval" is defined. According to this, the available transfer capacity is decreased to 300 MW (i.e., about half of NorNed's nominal capacity) 1 h before and 1 h after each change of the power flow direction. In our calculations, we assumed that every day two changes in the power flow direction take place and, as a result, for 4 h per day the line will operate at 50% of its rated capacity. It should be noted, that from a technical point of view, the "Ramping Constraint Interval" is necessary only for the Current Source Converter technology (CSC-HVDC), as with NorNed. In order to change the power flow direction in the CSC-HVDC, the voltage polarity must be inverted. This limitation does not exist in the Voltage Source Converter HVDC technology (VSC-HVDC), and is one of the reasons why VSC-HVDC lines are considered more suitable for an HVDC grid. Although the Global Grid interconnections will probably be based on the VSC-HVDC technology, we include this constraint in our calculations, thus assuming a utilization factor of the line of about 83%.

According to our calculations, in the low-cost scenario, which again is in the upper cost limit of the already implemented projects, each delivered MWh has a cost of €0.0166/kWh. In the high-cost scenario, this cost rises to €0.0251/kWh. For a length of 4400 km, as would be the distance between Halifax and Oporto, the cost falls down to €0.013/kWh.

#### Appendix B. Transmission costs for a wind farm in Greenland

Continuing with our analysis from Appendix A, we intend to roughly estimate the transmission cost for a wind farm in Greenland. To this end, we assume that a 3 GW wind farm on the eastern shores of Greenland is feasible, and, after a feasibility analysis, the investors have decided to connect the wind farm through Iceland and the Faroe islands to North UK. Here, we extend this analysis, in order to investigate whether it would be profitable for the investors to construct at the same time an additional transmission line to North America.

This project, except for cables, will also involve HVDC overhead lines. The authors in Ref. [28] made a detailed study and concluded that the costs for a ±450 kV, 3000 MW HVDC overhead line lie in the range of about \$0.3 million/km to \$2.0 million/km (or €0.21– €1.42 million/km). In Ref. [56], the cost of overhead lines is estimated at €250–450 million/1000 km based on studies of existing projects (e.g., Three Gorges in China), but due to NIMBY<sup>20</sup> problems, the authors assume a cost of €600 million/1000 km. We will assume the same cost in our study, which also corresponds to the mid-cost estimates of Ref. [28] [i.e., \$842 million/1000 km]. The rest of the line parameters is assumed equal to those of the cable alternative, as described in Appendix A, while for all the cables and overhead lines we assume a capacity of 3000 MW. The capacity factor of the offshore wind park is assumed to be 40%, as in Ref. [28].

Table B.2 presents the calculated distances for the two transmission paths to North UK in Europe and Quebec City in North America. Observe that the length of the submarine cables is not substantially longer than currently existing projects, while the sea depth on no occasion exceeds 1500 m (see also Fig. C.3). In total, we assumed four terminal stations, two of which are located in Tasiilaq, Greenland.

The cost for transmitting power from Greenland to the UK is estimated to be around  $\in 0.014$ /kWh in the low-cost scenario and  $\in 0.019$ /kWh in the high-cost scenario. In case the wind farm owner

## <sup>20</sup> "Not In My Back Yard".

#### Table B.2

Length of transmission line segments connecting the wind farm in Tasiilaq, Greenland with North UK and Quebec City in North America.<sup>b</sup>

Greenland to UK			Greenland to Quebec City		
From—to	Length (km)	Туре	From—to	Length (km)	Туре
Tasiilaq—Reykjavik Reykjavik— Baudarfijindur	770 387	Sea Cable OHL <sup>a</sup>	Tasiilaq—Nuuk Nuuk—Auyuittuq Nat Park	667 550	OHL <sup>a</sup> Sea Cable
Reydarfjördur Reydarfjördur— Faroe Islands	452	Sea Cable	Auyuittuq Nat. Park–North Quebec	510	Sea Cable
Faroe Islands— North UK	457	Sea Cable	North Quebec— Quebec City	1542	OHL <sup>a</sup>

<sup>a</sup> Overhead line.

<sup>b</sup> Quebec City is probably supplied with "cheap" hydro power from James Bay. The distances to load centers such as New York City or London were similar (i.e., 714 km Quebec City–New York City and 844 km North UK–London) and respective overhead lines were not considered in the study. The interconnecting lines and cables are assumed straight lines. Distances were measured by www.freemaptools.com.

now decides to additionally construct a transmission line to North America, the cost for delivering the produced power rises to  $\leq 0.029/kWh$  in the low-cost scenario and  $\leq 0.038/kWh$  in the high-cost scenario. Considering the lower limit of cost projections for producing electricity from off-shore wind in Ref. [28] [i.e.,  $\leq 0.06/kWh$ ], we find that the cost of a delivered kWh increases between 21% and 25% if both transmission paths are constructed. However, when the wind farm is connected to both continents, it can take advantage of the time zone diversity and always sell at peak price. Assuming that the wind probability distribution has no correlation with the time of the day, we expect that 50% of the produced energy will be directed to North America and the other 50% to the UK and Europe. If off-peak prices are half of the peak prices, the advantage of the wind park translates to 33% increased revenues.<sup>21</sup> It seems that an investment in an additional line could be profitable for the wind farm owner in such a case.

In addition, however, to the transmission of wind power, a line that connects the UK with North America allows trading electricity. We found that the wind farm delivers 4822 GWh/year to the UK and 4637 GWh/year to North America. The capacity of the line is such that it can accommodate an additional flow of 10,095 GWh/ year. Assuming that the transmission line allocates the unused capacity to electricity trade, it can deliver in total 19,554 GWh/year. The transmission costs in this case fall between  $\in$ 0.014/kWh and  $\in$ 0.0185/kWh. Observe that these costs are similar to the transmission costs if the wind farm was connected only with the UK. At the same time, the revenues increase significantly, since not only is the wind energy always sold at peak price, but also additional income results from the allocation of line capacity to electricity trade.

As a conclusion for both cost assessment sections, it should be noted that our calculations serve as rough estimates. More detailed analyses should be carried out, with better estimates on costs, projections for future electricity prices and their volatility (which could possibly be higher), and incorporating parameters such as landscape and seabed terrain for the construction of the lines and the laying of the cables.

#### Appendix C. Maps

The following figures present the maps, according to which the siting of the RES power plants in Fig. 1 has been assumed. As shown in Fig. C.2, off-shore areas experience in general higher average wind speeds than land regions. Areas in the North Atlantic and

 $<sup>^{21}</sup>$  In our case study the increase in revenues would be 31% due to the increased losses in the path Greenland–Quebec City (longer transmission line).

Pacific Oceans, as well as a belt off the Antarctica coast demonstrate the highest average wind speeds. Comparing Figs. C.2 with C.3, it is possible to identify regions where sea depths might permit the installation of off-shore wind farms. Undoubtedly, more detailed analysis is necessary in order to quantify the actual electric energy output at each site, also taking into account the wind turbine rated speed. In Fig. C.4, the solar potential of different regions is presented. As it would be expected, areas in the tropical zone experience the highest solar irradiation. Deserts such as the Sahara in Africa, the Mojave in the USA, or the Thar Desert in India, among others, seem to demonstrate significant potential for concentrated solar thermal or large-scale solar PV applications (e.g., Ref. [67]).

Annual 50m Wind Speed

July 1983 - June 1993 90 60 30 0 -30 -60 -60 60 120 75 80 85 90 >12.0 00 13 27 35 45 5.0 7.0 55 6.0 6.5 6.8084 NASA/SSE 13 Sep 200

Fig. C.2. Wind potential – wind speed 50 m above earth surface. (Source: NASA/SSE) [In Ref. [8], a similar map for wind speeds 100 m above earth surface is presented].

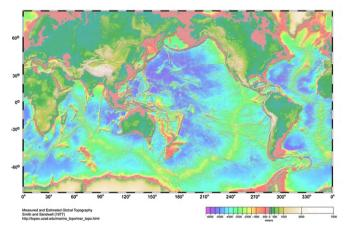


Fig. C.3. Earth elevation (Source: Smith and Sandwell (1977)).

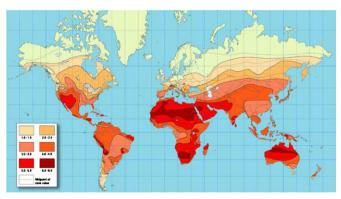


Fig. C.4. Solar potential (Source: http://www.oksolar.com/).

#### References

- EC. Impact assessment on the EU's objectives on climate change and renewable energy. European Commission; 2008.
- [2] State of California. Senate bill X1-2 (sbx1 2); 2011.
- [3] dena. dena Grid study II integration of renewable energy sources in the German power supply system from 2015-2020 with an outlook to 2025. German Energy Agency; 2010. Final Report.
- [4] National Renewable Energy Laboratory. Renewable energy futures study. In: NREL/TP-6A20-52409, vol. 4. Golden, CO: National Renewable Energy Laboratory [Online]: http://www.nrel.gov/analysis/re\_futures/; 2012 [accessed 20.06.2012].
- [5] Czisch G. Low cost but totally renewable electricity supply for a huge supply area a European/Trans-European example. Unpublished manuscript [Online];, <<u>http://www.iset.uni-kassel.de/abt/w3-w/projekte/LowCostEuropElSup\_revised\_for\_AKE\_2006.pdf</u>>; 2006 [accessed 20.06.2012].
- [6] Czisch G. Scenarios for a future electricity supply: cost-optimized variations on supplying Europe and its neighbours with electricity from renewable energies. Institution of Engineering and Technology (IET); 2011.
- [7] WWF. The energy report 100% renewable energy by 2050. World Wide Fund for Nature International and Ecofys [Online]: http://wwf.panda.org/ what\_we\_do/footprint/climate\_carbon\_energy/energy\_solutions/renewable\_ energy/sustainable\_energy\_report/; 2011 [accessed 20.06.2012].
- [8] Jacobson MZ, Delucchi MA. Providing all global energy with wind, water, and solar power, part I: technologies, energy resources, quantities and areas of infrastructure, and materials. Energy Policy 2011;39(3): 1154–69.
- [9] Archer CL, Jacobson MZ. Supplying baseload power and reducing transmission requirements by interconnecting wind farms. Journal of Applied Meteorology and Climatology 2007;46:1701–17.
- [10] Paris L, Zini G, Valtorta M, Mazoni G, Invernizzi A, DeFranco N, et al. Present limits of very long transmission systems. In: International conference on large high voltage electric systems (Cigre); 1984.
- [11] Paris L. Grand Inga case. Power Engineering Review, IEEE 1992;12(6):13-7.
- [12] Hammons T, Olsen A, Kacejko P, Leung C. Proposed Iceland/United Kingdom power link — an indepth analysis of issues and returns. IEEE Transactions on Energy Conversion 1993;8(3):566–75.
- [13] Iceland's volcanoes may power UK. The Guardian [Online]: <a href="http://www.guardian.co.uk/environment/2012/apr/11/iceland-volcano-green-power">http://www.guardian.co.uk/environment/2012/apr/11/iceland-volcano-green-power</a>; 2012 [accessed 20.06.2012].
- [14] Boute A, Willems P. RUSTEC: greening Europe's energy supply by developing Russia's renewable energy potential. Energy Policy 2012;51(0):618–29.
- [15] IEA. World energy outlook. International Energy Agency; 2010.
  [16] Rudenko Y, Yershevich V. Is it possible and expedient to create a global energy network? International Journal of Global Energy Issues 1991;3(3).
- [17] Hammons TJ, Falcon JA, Meisen P. Remote renewable energy resources made possible by international electrical interconnections — a priority for all continents. Power Generation Technology: 1994
- [18] Kuwano Y. The PV era is coming the way to GENESIS. Solar Energy Materials and Solar Cells 1994;34(1-4):27-39.
- [19] Aboumahboub T, Schaber K, Tzscheutschler P, Hamacher T. Optimization of the utilization of renewable energy sources in the electricity sector. In: Proceedings of the 5th IASME/WSEAS international conference on energy & environment (EE '10); 2010.
- [20] Airborne wind turbine. Wikipedia [Online]: <a href="http://en.wikipedia.org/wiki/Airborne\_wind\_turbine">http://en.wikipedia.org/wiki/Airborne\_wind\_turbine</a>; 2012 [accessed 20.06.2012].
- [21] Hywind the world's first full-scale floating wind turbine. Statoil [Online]: <http://www.statoil.com/en/TechnologyInnovation/NewEnergy/ RenewablePowerProduction/Offshore/Hywind/Pages/ Iter and the state of the state
  - HywindPuttingWindPowerToTheTest.aspx>; 2011 [accessed 20.06.2012].
- [22] Bolonkin A, Cathcart R. Antarctica: a southern hemisphere wind power station? International Journal of Global Environmental Issues 2008;8(3): 262–73.
- [23] Schöffner G, Kunze D, Smith I. Gas insulated transmission lines successful underground bulk power transmission for more than 30 years. In: The 8th IEE international conference on AC and DC power transmission; 2006. p. 271–5.
- [24] UCTE. Feasibility study: synchronous interconnection of the IPS/UPS with the UCTE. Summary of investigations and conclusions. Brussels, Belgium: Union for the Coordination of Transmission of Electricity; 2008.
- [25] A European supergrid. Memorandum submitted by E.ON UK (ESG 05) to the UK parliament. E.ON UK [Online]: <a href="http://www.publications.parliament.uk/">http://www.publications.parliament.uk/</a> pa/cm201012/cmselect/cmenergy/writev/1040/esg05.htm>; 2011 [accessed 20.06.2012].
- [26] Invest in Greenland. Government of Greenland [Online]: <http://uk.nanoq.gl/ Emner/Government//media/018C30DDD63E44B1BDC3A612E8FACD0F. ashx>; 2009 [accessed 20.06.2012].
- [27] Greenland energy statistics. U.S. Energy Information Administration (EIA) [Online]: <a href="http://www.eia.gov/countries/country-data.cfm?fips=GL">http://www.eia.gov/countries/country-data.cfm?fips=GL</a>; 2012 [accessed 20.06.2012].
- [28] Delucchi MA, Jacobson MZ. Providing all global energy with wind, water, and solar power, part II: reliability, system and transmission costs, and policies. Energy Policy 2011;39(3):1170–90.

- [29] Prospects for Trans-Atlantic undersea power transmission. Claverton Energy [Online], http://www.claverton-energy.com/prospects-for-transatlantic-undersea-power-transmission.html; 2010 [accessed 20.06.2012].
- [30] Milligan M, Donohoo P, Lew D, Ela E, Kirby B, Holttinen H, et al. Operating reserves and wind power integration: an international comparison. In: The 9th annual international workshop on large-scale integration of wind power into power systems as well as on transmission networks for offshore wind power plants conference; 2010.
- [31] ENTSO-E. Operation handbook, policy 3: operational security. European Network of Transmission System Operators for Electricity; 2009.
- [32] Ultra HVDC transmission system. Siemens [Online]: <http://www.energy. siemens.com/hq/en/power-transmission/hvdc/hvdc-ultra/ #content=Benefits>; 2011 [accessed 20.06.2012].
- [33] Nicolosi M. Wind power integration, negative prices and power system flexibility — an empirical analysis of extreme events in Germany. EWI Working Paper, No. 10/01. Germany: Institute of Energy Economics at the University of Cologne; 2010.
- [34] Parail V. Can merchant interconnectors deliver lower and more stable prices? The case of NorNed. EPRG Working Paper, Cambridge Working Paper on Economics. Faculty of Economics University of Cambridge; 2009.
- [35] Elliott D. Emergence of European supergrids essay on strategy issues. Energy Strategy Reviews 2012;(0). –. URL, <a href="https://www.sciencedirect.com/science/article/pii/S2211467X12000120">https://www.sciencedirect.com/science/article/pii/S2211467X12000120</a>; 2012.
- [36] Offshore electricity grid infrastructure in Europe. OffshoreGrid; 2011. A Techno-Economic Assessment, Final Report.
  [37] wnn. Start-up of Finnish EPR pushed back to 2013. World Nuclear News
- [37] wnn. Start-up of Finnish EPR pushed back to 2013. World Nuclear News [Online]: <a href="http://www.world-nuclear-news.org/NN-Startup\_of\_Finnish\_EPR\_pushed\_back\_to\_2013-0806104.html">http://www.world-nuclear-news.org/NN-Startup\_of\_Finnish\_EPR\_pushed\_back\_to\_2013-0806104.html</a>; 2010 [accessed 20.06.2012].
- [38] Bogan J. Shell's radical rig. Forbes Magazine [Online]: <a href="http://www.forbes.com/forbes/2008/1124/072.html">http://www.forbes.com/forbes/2008/1124/072.html</a>; 2008 [accessed 20.06.2012].
- [39] EC. Energy infrastructure investment needs and financing requirements. SEC(2011)755. European Commission; 2011.
- [40] EC. A European strategy for sustainable, competitive and secure energy. Green Paper. Commission of the European Communities; 2006.
- [41] Barry D, Wheelock C. Electricity transmission infrastructure market drivers and barriers, emerging technologies, key industry players, and worldwide growth forecasts. Research report, Pike Research. Executive Summary; 2010.
- [42] NorNed cable off to a promising start. Statnett. Press release. [Online]: <http://www.statnett.no/en/News/News-archive-Temp/News-archive-2008/ NorNed-cable-off-to-a-promising-start-/>; 2008 [accessed 20.06.2012].
- [43] Chatzivasileiadis S. Transmission investments in deregulated electricity markets. Technical Report. ETH Zurich, EEH Power Systems Laboratory [Online]:, <a href="http://e-collection.library.ethz.ch/view/eth:5559">http://e-collection.library.ethz.ch/view/eth:5559</a>; 2012 [accessed 20.06.2012].
- [44] Joskow P. Incentive regulation in theory and practice: electricity distribution and transmission networks. Prepared for National Bureau of Economic Research Economic Regulation Project; 2006.
- [45] Hogan WW. Transmission market design. KSG Working Paper No. RWP03-040 [Online]:, <a href="http://srn.com/abstract=453483">http://srn.com/abstract=453483</a>; 2003 [accessed 20.06.2012].
- [46] Joskow P, Tirole J. Merchant transmission investment. The Journal of Industrial Economics 2005;53(2):233–64.
- [47] EC. Regulations on conditions for access to the network for cross-border exchanges in electricity. Brussels: European Commission; 2003.
- [48] Mullett A. Brussels allocates EUR 131 mln for NordBalt. Press Release [Online]: , <http://balticreports.com/?p=22711>; 2010 [accessed 20.06.2012].
- [49] Brunekreeft G. Market-based investment in electricity transmission networks: controllable flow. Utilities Policy 2004;12(4):269–81.

- [50] Jäderberg M. Svenska Kraftnät: procurement of NordBalt's cable supply and installation complete. Press Release [Online]:, http://www.svk.se/Start/ English/News/; 2010 [accessed 20.06.2012].
- [51] Krause T. Evaluating congestion management schemes in liberalized electricity markets applying agent-based computational economics. Ph.D. thesis. ETH Zurich: Switzerland; 2007.
- [52] Kurzidem MJ. Analysis of flow-based market coupling in oligopolistic power markets. Ph.D. thesis. ETH Zurich: Switzerland; 2010.
- [53] Dinica V. Renewable electricity production costs a framework to assist policymakers' decisions on price support. Energy Policy 2011;39(7):4153–67.
- [54] Construction on third line begins for Central Asia-China gas pipeline. Pipelines International [Online]: <a href="http://pipelinesinternational.com/news/construct">http://pipelinesinternational.com/news/construct</a> ion\_on\_third\_line\_begins\_for\_central\_asia-china\_gas\_pipeline/066998/>; 2012. [accessed 20.06.2012].
- [55] Hauth RL, Tatro PJ, Railing BD, Johnson BK, Stewart JR, Fink JL. HVDC power transmission technology assessment. ORNLSub/95-SR893/1. Oak Ridge, TN: Oak Ridge National Laboratory [Online]:, <www.osti.gov/bridge/product. biblio.jsp?osti\_id=580574>; 1997 [accessed 20.06.2012].
- [56] Weigt H, Jeske T, Leuthold F, von Hirschhausen C. "Take the long way down": integration of large-scale North Sea wind using HVDC transmission. Energy Policy 2010;38(7):3164-73.
- [57] DLR. Trans-Mediterranean interconnection for concentrating solar power. Germany: German Aerospace Center, Institute of Technical Thermodynamics, Section Systems Analysis and Technology Assessment. Study commissioned by the Federal Ministry for the Environment, Nature Conservation and Nuclear Safety; 2006.
- [58] The longest electricity cable in the world is operational. NorNed. Press Release. [Online]: <http://www.norned-auction.org/news/newsitems/The\_ longest\_electricity\_cable\_in\_the\_world\_is\_operational.aspx>; 2008 [accessed 20.06.2012].
- [59] BritNed cable electrically connects United Kingdom and the Netherlands. TenneT. Press Release. [Online]: http://www.tennet.org/english/tennet/news/ 110401KabeltussenVerenigdKoninkrijksuccesvolinbedrijf.aspx; 2011 [accessed 20.06.2012].
- [60] NorGer. Wikipedia [Online]: <http://de.wikipedia.org/wiki/NorGer>; 2011 [accessed 20.06.2012].
- [61] Jäderberg M. Svenska Kraftnät: procurement of NordBalt's converter stations complete. Press Release [Online]:, http://www.svk.se/Start/English/News/; 2010 [accessed 20.06.2012].
- [62] Negra NB, Todorovic J, Ackermann T. Loss evaluation of HVAC and HVDC transmission solutions for large offshore wind farms. Electric Power Systems Research 2006;76(11):916–27.
- [63] ABB. HVDC cable transmissions. ABB high voltage cables. ABB Power Systems; 2005.
- [64] Skog JE. HVDC transmission and life expectancy [Online]:. Memo Statnett-TenneT <http://www.tennet.org/english/images/19-UK-B7-HVDC\_Transmission\_and\_ Lifetime\_Expectancy\_tcm43-12302.pdf>; 2004 [accessed 20.06.2012].
- [65] Short W, Packey DJ, Holt T. A manual for the economic evaluation of energy efficiency and renewable energy technologies. National Renewable Energy Laboratory; 1995. NREL/TP-462–5173.
- [66] Rules for the auctioning of physical electricity transfer rights on the HVDC-link between the Netherlands and Norway. NorNed [Online]: <a href="http://www.norned-auction.org/rulesregulations/default.aspx">http://www.nornedauction.org/rulesregulations/default.aspx</a>; 2008 [accessed 20.06.2012].
- [67] Kurokawa K, Kato K, Ito M, Komoto K, Kichimi T, Sugihara H. A cost analysis of very large scale PV (VLS-PV) system on the world deserts. In: Proceedings of the twenty-ninth IEEE photovoltaic specialists conference; 2002. p. 1672–5.